



SEO2 SOLAR STREET LIGHT 60W/80W/100W

Starts From Better Lighting
www.aokledlight.com

> Features of SE02 Series

Solar cells in outdoor lighting systems harness sunlight and transform it into electricity, which is then stored in batteries to power the lights during nighttime hours. The SE series solar lights are straightforward to set up and demand minimal maintenance. The utilization doesn't contribute to higher electricity costs.

- The SE02 Solar LED Street Light boasts an all-in-one design with functions such as a discreet profile, integrated photocell sensor, timing capabilities, dimming options, intelligent power conservation, morning light activation, and the availability of a microwave sensor.
- · Bifacial Solar Panel design. Suitable for remote region, no-electric supply zone.
- Deep cycle battery, charge and discharge over 2000 times.
- · Continuously work 2-3 rainy days in intelligent mode.
- · Die-casting aluminium housing, anti-corrosion coating.
- · Easy battery replacement design, can be renewed for every 7 years.
- · Ultra-high light efficiency, 10 watts equivalent to 20 watts of others at least.
- · Bilateral solar panels, the overall conversion efficiency is increased by
- · Rotatable LED module, worry-free installation, best solar panel angle adapt to the sun.
- · Accurate optical road lighting designs, adapt to various conditions with no waste of light.





























 Monocrystalline Silicon Solar Panel 25 years lifespan ensures durability



 Bificial Solar Panel Optional Conversion rate up to 21%



 High Lumen Output High-performance LEDs efficacy >180lm/W



 Rotatable LED Modules Enhanced precision in adjusting the illumination angle




 Long Lifespan Li-ion Battery & MPPT Intelligent temperature control guarantees prolonged operation and safeguards battery lifespan



 Grid Hybrid Solution Optional Grid Hybrid Power optional, increased adaptability to fulfill project demands



 Intelligent Lighting Control Smart time-based lighting control, aligning with lighting requirements flexibly.





+1 626-986-4050 (US) +86 755 2357 9148 (CN)

> Photometrics Design

Lumen efficiency >180lm/W achieve higher illumination



High

Efficiency





Lifespan








Value

Low Liaht Decay







Seoul 5050 LED chip creates a first-class light source. By choosing it, single lumen efficacy >180lm/W, with the aluminum lamp base and sealed lens, with its excellent heat dissipation, it is as if the LED chip has been placed in a sealed unit. Thus it maintains high brightness levels with very little fading. The sealed lenses are made of strong UV-protected PC and are aging and shock-resistant: The well-optimized light distribution makes for a more uniform and wider lighting area.

Distribution













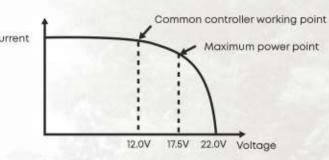
Figure-1: Example of rural branch road Figure-2: Example of main road or avenue





Planning and analysis of street lights can be done by using lighting simulation & design software, which allows the lighting effect a more intuitive display. It uses rendering, the process of generating an image from a model, by means of computer programs resulting in different tools for measuring the simulated

Advantages of controller

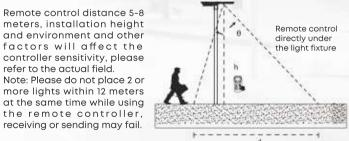


(take 12V battery system as an example)

- 1) Moving Track MPPT maximum power tracking technology is adopted to improve the tracking efficiency and speed by more than 20%;
- 2) UltraGreen power control technology with extremely low static power consumption and sleep current;
- 3) 10 time-periods programmable load power/time control:
- 4) Multiple intelligent power modes can be selected, and the load power can be automatically adjusted according to the battery power;
- 5) Multiple protection functions such as battery /PV reverse connection protection, LED short circuit/open circuit/power limit protection;
- 6) Aluminum metal housing, IP67 waterproof rating, can be used in a variety of harsh environments
- 7) Extensible IoT remote communication monitoring function:

Detection distance

Remote control distance 5-8 meters, installation height and environment and other factors will affect the controller sensitivity, please refer to the actual field. Note: Please do not place 2 or more lights within 12 meters at the same time while using the remote controller.



Inductive Type (alternative)	0-Angle (X-axis rotation; 360°)	h (Height of lamp rod)	d (Inductive width)
IR (Infrared)	60°	6-8m	6-10m
WB (Microwave)	65°	6-10m	7-I 0m

^{*}Remote control is optiona



> Bifacial Solar Panel



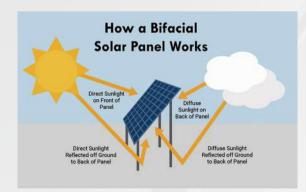


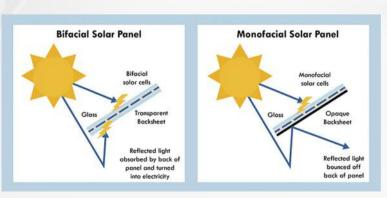
Cost-effectiveness

Cost is one of the biggest factors a big factor – particularly in the case of monofacial modules. The cost of bifacial modules has fallen precipitously over the last two decades. Notably, as costs have decreased, so too has the cost gap between mono- and bifacial modules.

High Conversion Efficiency

There is no doubt bifacial modules will increase power production. Results and studies have shown that bifacial modules can produce additional power between 10-20% over monofacial panels. If conditions are optimized and single-axis trackers adopted, the additional power can be as high as 30-40%.





Other Benefits

Site Selection:

The site selection of the bifacial panels can be optimized. For places where land is less electricity supply and expensive, monofacial panels should be laid in the right direction to ensure maximum energy collection. However, bifacial modules can have optimal spacing and therefore higher yields. Also, bifacial yields are greater where the diffuse light energy is greater, which means at higher latitudes the bifacial yield will be greater than at lower latitudes.

High Albedo:

The environment has a high albedo that is great for bifacial panels compared with monofacial panels. Desert sand is even a better option. The best option is white concrete or highly reflective roof foil. Snow and ice also have a very high albedo.

• Tilt:

More flexible than monofacial panel. Bifacial panels can receive light even at sunset. This will vary from site to site, but generally, 2~15 degrees more than the monofacial tilt has been shown to be effective.

> Application Reference



> Smart City Starts with Smart Lighting

AUTONOMY CONTROL REFERENCE

30%~100% MOTION SENSOR MODE

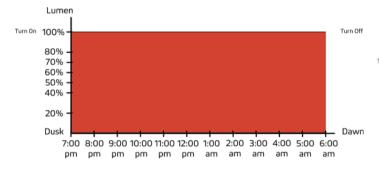
Constant 30% brightness (turns on at dusk, turns off at

100% brightness turns on for 2 minutes when motion is

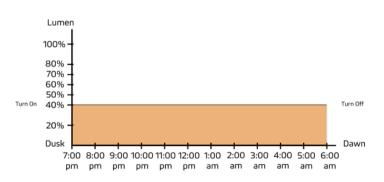


20%

100% CONSTANT MODE 100% brightness from dusk to dawn.



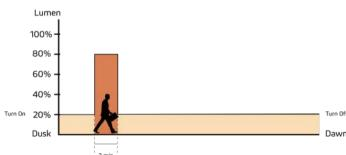
40% CONSTANT MODE 40% brightness from dusk to dawn.



20%~80% MOTION SENSOR MODE

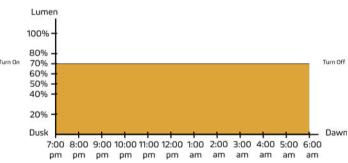
Constant 20% brightness (turns on at dusk, turns off at

80% brightness turns on for 2 minutes when motion is



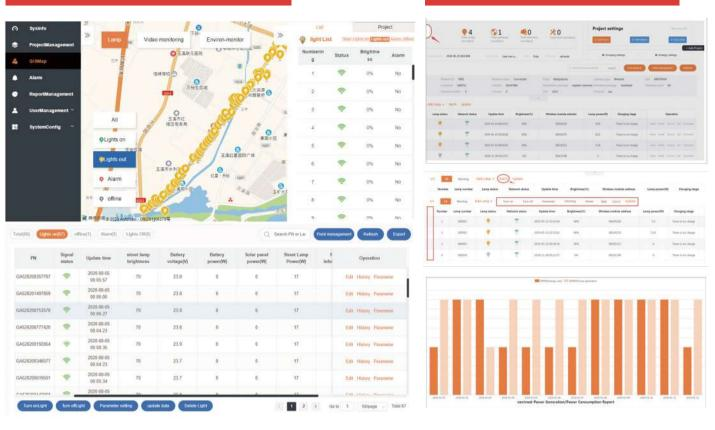
70% CONSTANT MODE

70% brightness from dusk to dawn.



SMART LIGHTING CONTROL SYSTEM

DATA & PROJECT MANAGEMENT



- · The Internet of Things solar street light management system can pre-set one or more lighting modes according to the different time of day and traffic flow, automatically turn on or off any light, and adjust the switching time and illumination according to environmental requirements to achieve the purpose of energy-saving and consumption
- · The integrated system is mainly composed of a street light component a centralized controller, a single light controller, and a smart cloud platform. The centralized controller and the single light controller aggregate the data collected by the single light via the GPRS/NB-IoT wireless communication network. The centralized controller uploads data to the system cloud platform through GPRS data flow, providing data dependence for mobile phone and computer terminal access.

APP CONTROL



Remote monitoring real time monitoring

With wireless communication function, through the intelligent management system of solar street light and wireless module, have remote monitoring and real-time monitoring.



Automatic fault alarm

Real-time monitoring of solar panel voltage, current, power, battery charging and discharging current, voltage, load working state, controller working state data, and fault automatic alarm.



Remote control

Support remote switch on/off dimmer and battery, load parameter modification.



Fault tracking and precise positioning

Multi peak PWM technology, suitable for partial geographic display shading or damage of photovoltaic cells, and the tracking efficiency is



Map location

Using GPS maps, with





> Application of Typical Networking of Smart Street Light(optional)



Single lamp control

Control street light switch, brightness adjustment, current acquisition. Voltage acquisition, power calculation and power factor functions.



Wireless network

From the device to the cloud, NB-IoT, GPRS, LTE and other cellular networks are used, without cabling.



Fault management

The street light can automatically report fault information, troubleshoot faults through the platform, and query historical faults.



Energy management

Supports online monitoring and storage of energy consumption and configuring energy saving policies.



Intelligent monitoring

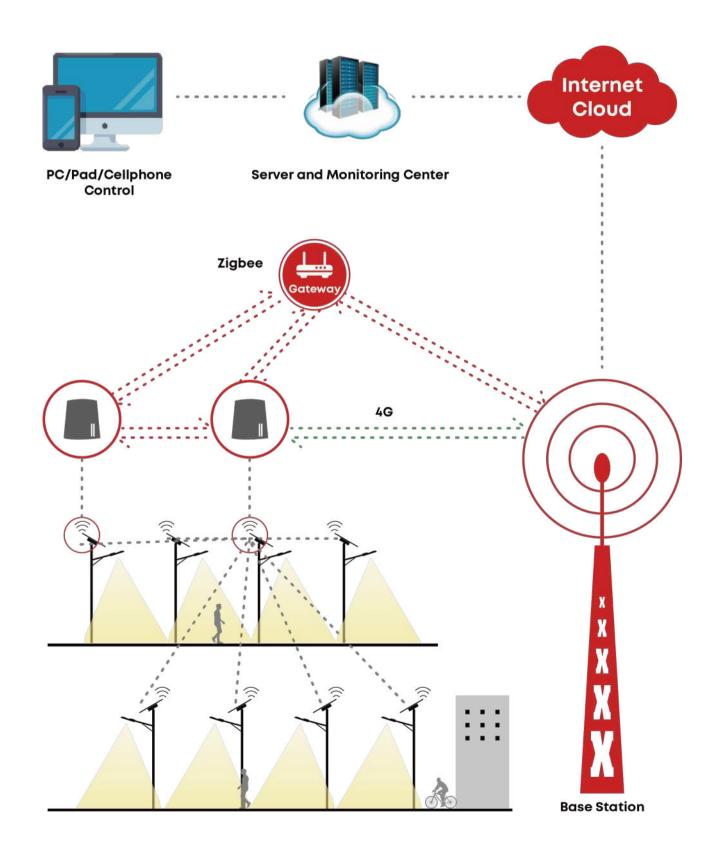
Support remote monitoring and remote control through PC web and mobile APP.



Big data analysis

Based on the massive data of the platform, street light fault analysis and energy consumption analysis can be carried out to provide a basis for the maintenance of street light equipment to save energy and reduce consumption.

APPLICATION OF TYPICAL IOT NETWORKING

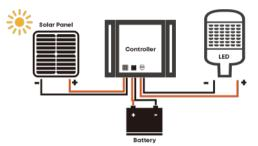


Parameter Table

Electrical Data

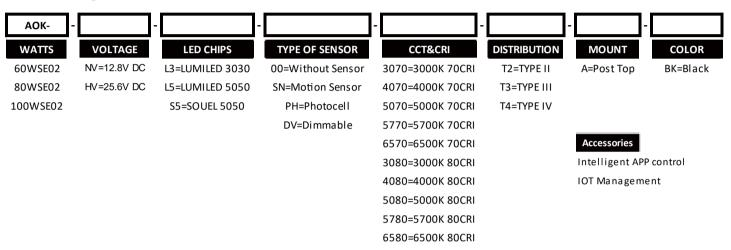
Model	AOK-60WsE02	AOK-80WsE02	AOK-100WsE02		
Power	60W	80W	100W		
nput voltage		12-24V DC			
HD		<20%			
F	>0.95				
ontrol Option	Photocell sensor, timing, dimming, intelligent power saving, microwave sensor. Controller IoT-4G/Zigbee				
perating temperature	-40°C to 50°C (-40 °F to 122 °F)				
river brand	Meanwell				
urge Protection		4kV optional			
hotometric Data					
D Manufacturer	SOUEL				
ED model	SOUEL 5050				
ens		Polycarbonate			
fficacy(Im/W,Std. Dev. ±5%)	180lm/W	180lm/W	180lm/W		
uminous flux(Im,Std. Dev. ±5%)	10800lm	14400lm	18000lm		
LOR		= 0%, @ Luminaire inclination 0°			
СТ	3000K, 4000K, 5000K, 5700K, 6500K				
RI	70Ra, 80Ra, 90Ra optional				
eam angle		Type II/ Type III/ Type IV			
Mechanical Data					
P Rating		IP65, according to standard EN 60529			
	Front: 0.71 m²;	Front: 0.95 m²;	Front: 1.12 m²;		
SCx	Front-side: 0.07 m ² ;	Front-side: 0.07 m²;	Front-side: 0.07 m²;		
ousing	Side: 0.12 m²;	Side: 0.15 m²;	Side: 0.16 m²;		
0031116	Heavy-duty die-cast aluminum (EN AC-46100) Anti-UV thermosetting polyester / 80 micron epoxy primer				
urface treatment		thermosetting polyester (for extremely corrosive enviro			
ainting	Black, Customized color				
lounting		Post top			
Configuration Data					
hotovoltaic panel		Double crystal photovoltaic panel			
olar Panel	18V/100W	36V/130W	36V/160W		
	538WH	768WH	922WH		
-on Battery —	12.8V 42AH	25.6V 30AH	25.6V 36AH		
haring Time	6hrs	6hrs	6hrs		
attery lifes pan		>2000 times cycle			
un Time(@full power)		8hrs			
mbient Temperature	-10°C to 50°C (14°F to 122°F)				
torage Temperature	-20°C to 45°C (-4°F to 113°F)				
haring Temperature	-0°C to 45°C (32°F to 113°F)				
ontrol system	MPPT intelligent controller				
laximum Autonomy		Operate under 2-3 rainy days			
Others					
fespan		L90B10 - 100000 hrs, @Tq 25°C			
/arranty	3 years in standard, 5 years optional				
ertification	FCC CE RoHS,For other certificates please request				
roduct Size	1152*522*225 mm / 45.4*20.6*8.9 inches	1532*522*225mm / 60.3*20.6*8.9 inches	1812*522*225mm / 71.3*20.6*8.9 inches		
let Weight	24kg / 52.91 lbs	31kg / 38.34 lbs	37kg / 81.57 lbs		
arton Size	1429*600*195mm / 56.3*23.6*7.7 inches	1789*600*195mm / 70.4*23.6*7.7 inches	2089*600*195mm / 82.2*23.6*7.7 inches		
Gross Weight	26kg / 57.32 lbs	33kg / 72.75 lbs	39kg / 85.98 lbs		
ecommend installation height	8-9M(26-29ft)	10-11M(32-36ft)	12-13M(39-42ft)		
ecommend installation distance	28-32M(92-104ft)	30M-44M(98-144ft)	33-50M(108-164ft)		
pplication field	· · · ·	ks, parking lot, industrial and commercial parks, railw	• • • • • • • • • • • • • • • • • • • •		
· · · · · · · · · · · · · · · · · · ·		n is solely for reference; the official measurement repo	, , , , , , , , , , , , , , , , , , , ,		

Working Way

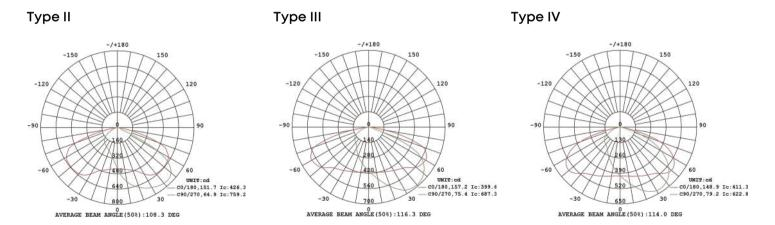


The solar panel receives solar radiation energy and converts it into electricity, which is stored in the battery by the photovoltaic controller. At night, when the illumination gradually decreases to about 10LUX and the solar panel voltage is 5V, the charge and discharge controller detects this voltage value, and controls the battery to discharge for the LEDs to complete the process of daytime charging and evening discharge.

Ordering Information

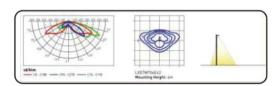



Photometry



Type 2 for street lighting cycle paths and footpaths

Type 3 for street light and car parks

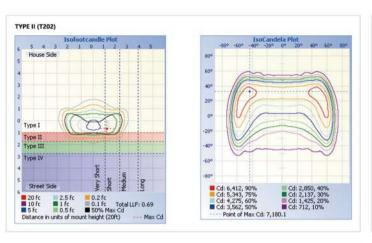


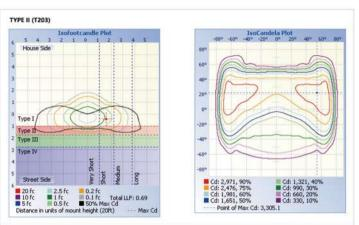


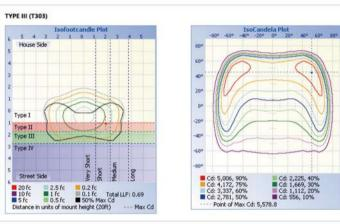


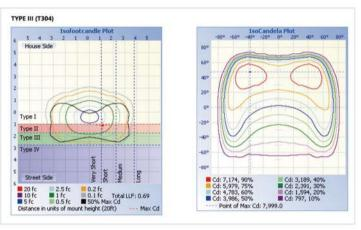


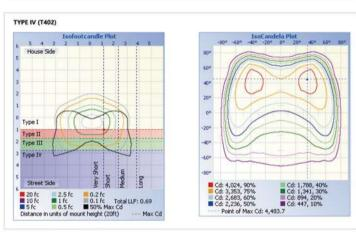
Illuminance Diagram















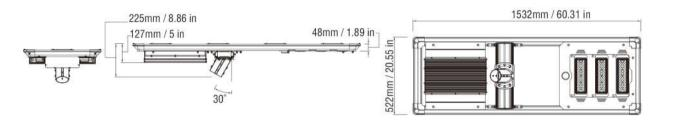


Dimensions

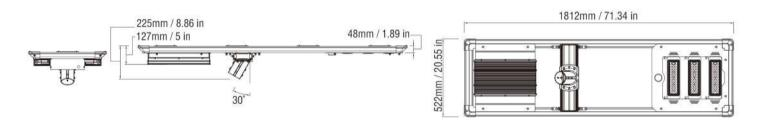
AOK-60W SE02



AOK-80W SE02



AOK-100W SE02



Accessories





PIR/microwave 4G/Zigbee-IoT **Motion Sensor**

Caution:

Accessories need to be ordered separately. As the products are upgraded, the accessories may differ from those described in the pictures.

Please consult with our sales team for updated details and order separately.



Illuminate Your Future



• WARRANTY

3 Year Limited Warranty, 5 Year Preferred Warranty. Please consult with our sales for detailed agreement.

wally@aokledlight.com www.aokledlight.com +1 626-986-4050 (US) +86 755 2357 9148 (CN)

Manufacturing: Building 1 & 4, St. George's Science and Technology Industrial Park, Shajing Street, Shenzhen, China, 518124.

Fuzhou HQ: Room 301, Yujing Business Center Zone 1, No. 12 Baihuazhou road, Cangshan district, Fuzhou, China, 350007

NorthAmerica HQ: 18541 E Gale Ave, City of Industry, CA91748 USA

Copyright @2023 AOK LED LIGHT CO., LTD. All Right Reserved.